
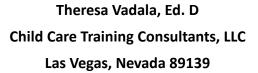
Self-Study Guide


# Staying on Target: Competency-based Objectives





by





All rights reserved. No part of this manual may be photocopied or reproduced in any form without written permission from the publisher. Moreover, no part of this publication can be stored in a retrieval system, transmitted by any means, recorded or otherwise, without written permission from the publisher.

#### **Limits of Liability and Disclaimer of Warranty**

The contents of this training "Staying on Target: Competency-based Objectives" is for Educational Purposes Only. While every precaution has been taken in preparing this manual, including research, development, and testing, the Author assumes no responsibility for errors or omissions. No liability is assumed by the Author for damages resulting in the use of this information.



Accredited by International Association for Continuing Education and Training (IACET)

CKA 7: Professionalism and Leadership

Title: WY 7.F Staying on Target: Competency-based Objectives

2 Hours

0.2 CEUs



Dr. Theresa Vadala (Instructor & Curriculum Designer)



Accredited by International Association for Continuing Education and Training (IACET)

## Thank you for choosing Child Care Training Consultants, LLC., for your Training Needs!

#### **Learning Assessment**

Read the material provided, take the 5-10 quiz questions and

complete the training evaluation at the end of the course.

Participants must receive 100% on individual courses to obtain a certificate of completion.

**Questions?**We are happy to help.

**Support Services:** 

Please contact us 24/7 at

childcaretrainingconsultants1@gmail.com

Business # 702.837.2434

Accredited by International Association for Continuing Education and Training (IACET)

#### **Child Care Training Consultants LLC., Goal**

The goal is to empower educators as they take Child Development Associate (CDA) courses to make a powerful difference in the lives of young children!

#### **Mission Statement**

"Child Care Training Consultants, LLC's is committed to provide research-based professional growth and development training courses primarily focused on the Child Development Associate. The CDA is the nation's premier credential that is transferable, valid, competency-based and nationally recognized in all 50 states, territories, the District of Columbia, community colleges and the United State Military.

#### **Vision**

Child Care Training Consultants, LLC's vision is to provide the early childhood community with courses based on CDA competency standards to obtain their CDA Credential and assist in reaching their goal as an exceptional early childhood educator to ultimately achieve higher child outcomes.



Accredited by International Association for Continuing Education and Training (IACET)

#### **About the Instructor**

Theresa has over 30 years experience in the field of Early Childhood Education. During that time, she served as a Preschool Teacher, Disabilities Coordinator, Program Facilitator, and Director of an Early Childcare Program. She has a Doctoral Degree in Educational Leadership with Specialization in Curriculum and Instructional Design. Theresa is a Professional Growth & Development Trainer and Curriculum Designer and offers web-based courses internationally. She is the Executive Director/Owner of the training organization Child Care Training Consultants, LLC., (CCTC).



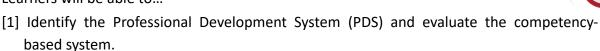
#### **Business Description**

Child Care Training Consultants, LLC. (CCTC) is an accredited provider (AP) with the International Association for Continuing Education and Training (IACET) that provides Continuing Education Units (CEU) for adult education nationally. The business is also a recognized training organization with the Council for Professional Recognition, Child Development Associate Council (CDA), National Credentialing Program.

#### **Competency-based Objectives and Outline**

#### **Objectives:**

Learners will be able to...



- [2] Support and write three (3) intentional measurable learning objectives to keep instruction on target and balanced so learners can experience planned and impromptu learning opportunities.
- [3] Create three (3) measurable competency-based objectives for an early childcare topic using the core competencies for their selected state and objective template.

## Part 1: Competencies: The Foundation of the Professional Development System (PDS) Early Education Work Force

- What is a Competency?
- Core Knowledge Area (CKA)
- · Core Competency Areas
- Exercise 1.1 Core Knowledge Area (CKA) and Core Competency Areas Scavenger Hunt

#### **Part 2: Taxonomy of Cognitive Objectives**

- Three (3) Domains of Learning
- The Cognitive Domain of Six (6) Levels
- Revised Taxonomy of Action Verbs
- The Knowledge Dimension
- SMART Objectives
- What are Objectives?
- Exercise 2.2 Writing Objectives (Verbs) Template

#### Part 3: Course Design and Competency-based Objectives

- ADDIE Model (Instructional Design)
- Exercise 3.3 Writing Competency-based Objectives Template
- Exercise 3.4 Course Design/Lesson Plan Template

References

Glossary of Terms

Evaluation

**Appendixes** 

## Part 1: Competencies: The Foundation of the Professional Development System Early Education Workforce

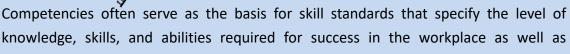
Competencies are the foundation of the Professional Development System (PDS) Early Education Workforce. Each state has a Professional Development System for Early Care and Education Professionals. The PDS provides contact information on professional development, tracks training and education, identifies learners credential level, offers professional development plan (PLP) and provides information on the Early Education Workforce.

#### What is a Competency?

A competency is the capability to apply or use a set of related knowledge, skills, and abilities required to successfully perform "critical work functions" or tasks in a defined work setting. Competencies often serve as the basis for skill standards that specify the level of knowledge, skills, and abilities required for success in the workplace as well as potential measurement criteria for assessing competency attainment.

Competencies are relevant to an individual's job responsibilities, roles and capabilities. They are a way to verify that a learner has in fact learned what was intended in the learning objectives. Learning objectives describe what the learner should be able to achieve at the end of a learning period. Learning objectives should be specific, measurable statements and written in behavioral terms. In short, objectives say what we want the learners to know and competencies say how we can be certain they know it.

## Key Concept



potential measurement criteria for assessing competency attainment.

#### **Core Knowledge Areas (CKA)**



First, identify the Core Knowledge Areas and Competencies for your state. Competencies are organized in sets related to the professional area of practice. Most states have three sets of early childhood competencies with varying titles; Early Childhood, Administrators, and Coaches. For the purpose of this training the early childcare professional development competencies are used.

- •Locate the Core Knowledge Areas and Competencies for your state. (These can be found on www.childcaretrainingclasses.org website under each state.)
- •Identify the Core Knowledge Areas. Some states have six core knowledge areas and other states may have up to 12 core knowledge areas.

List the Core Knowledge Areas for your State below:	

#### **Core Competency Areas**

The competencies are divided into domains, also referred to as developmental domains, observable competencies, content areas, or levels. Under each domain, competencies are broken down into categories, Beginning, Intermediate, or Advanced levels. These categories describe competencies that address a skill area within the domain. Training content falls under a specific Core Knowledge Area and Domain. Training content may also fall under more than one domain.

#### **Beginning Competencies/Level 1**

Beginning Competencies often include words such as define, give an example, engage, articulate, utilizes, or promotes what the learner will do.

#### **Intermediate Competencies/Level 2**

Intermediate Competencies often includes words such as incorporate, design, embeds, plans, models, provides opportunities, problem-solve, articulates, or supports what the learner will do.

#### **Advanced Competencies/Level 3**

Advanced Competencies often include words such as develop, evaluate, communicates, explains, integrates, consults, assesses, monitors uses, practices, or facilitates.

#### For Example:

A <u>Beginning Competency</u> under Science may include the following: Engages children in activities that support scientific thinking and problem solving.

An <u>Intermediate Competency</u> under Special Needs may include the following: Articulates the basic understanding of the special needs and disabilities laws.

An <u>Advanced Competency</u> under Leadership may include the following: Integrates the ethical code into practice, policies and instruction.





## Scavenger Hunt

#### **Materials:**

Core Knowledge Areas (CKA) and Competency Areas document for your state. (These can be found on www.childcaretrainingclasses.org website under each state.) Answer the following questions:

Question 1.  How many CKA did you locate for your state?	
Question 2: Which CKA addresses Child Development?	
Question 3. Which CKA addresses Leadership/Professional Development.	
Question 4: Look under the CKA that addresses Health and Safety. List two (2) competencies under that core knowledge area.	intermediate
1	
2	
Question 5.	
Look under the CKA that addresses Teaching Practices or Curriculum. List two competencies under that core knowledge area.	(2) advancea
1	
2	



#### **Part 2: Taxonomy of Cognitive Objectives**

Bloom's Taxonomy was developed in the 1950's and is still used today to categorize ways of learning and thinking. A revised model was developed in the 1990's to better fit educational practices of the 21st century; the nouns have been changed to verbs.

#### **Taxonomy of Cognitive Objectives**

- 1950's- developed by Benjamin Bloom.
- Means of expressing qualitatively different kinds of thinking.
- Been adapted for classroom use as a planning tool.
- Continues to be one of the most universally applied models.
- Provides a way to organize thinking skills into six levels, from the most basic to the
- more complex levels of thinking.
- 1990's- Lorin Anderson (former student of Bloom) revisited the taxonomy.

The Revised Taxonomy Framework is used to develop learning objectives in order to promote higher forms of thinking in education, such as analyzing and evaluating concepts, processes, procedures, and principles. The main purpose of the taxonomy is to allow educators to create learning outcomes that target not only the subject to be taught, but the depth of the learning that is to occur, as well as to then create assessments that accurately report on the students' progress towards these outcomes.

#### **Revised Taxonomy**

Original Domain	New Domain
Evaluation Synthesis Analysis Application Comprehension Knowledge	Creating Evaluating Analyzing Applying Understanding Remembering

#### Three (3) Domains of Learning



There are three domains of learning educators use when constructing lessons. These domains are cognitive (thinking), affective (emotion/feeling), and psychomotor (physical/kinesthetic). Within these domains are hierarchies composed of action verbs that correspond to different levels/depths of thinking ranging from the simplest to more complex levels.

#### Cognitive

The cognitive domain deals with how we acquire, process, and use knowledge. It is the thinking domain with 6 levels consisting of verbs used to write objectives.

#### Affective

Affective objectives are concerned with feelings or emotions.

#### **Psychomotor**

Psychomotor objectives are specific to physically encoding of information. These physical activities pertain to gross and fine muscles are used for interpreting information or concepts.

For the purpose of this training, the cognitive domain is used as it is focused on mental, intellectual skills such as critical thinking, problem solving, and creating a knowledge base. The cognitive domain in the learning taxonomy reflects a more active form of thinking.

## Key Concept



The cognitive domain deals with how we acquire, process, and use knowledge. It is the thinking domain with 6 levels consisting of verbs used to write objectives.



#### The Cognitive Domain Consist of Six (6) Levels (Revised Taxonomy)

The cognitive domain involve the development of our mental skills and the acquisition of knowledge. The six categories are:

#### Level 1 Remembering:

Exhibit memory or previously learned material by recalling facts, terms, basic concepts, and answers.

#### **Level 2 Understanding:**

Show an understanding of facts and ideas by organizing, comparing, translating, interpreting, giving descriptions, and stating main ideas.

#### Level 3 Applying:

Solve problems to new situations by applying acquired knowledge, facts, techniques, and rules in a different way.

#### Level 4 Analyzing:

Examine and break information into parts by identifying motives and causes. Make inferences and find evidence to support generalizations.

#### Level 5 Evaluating:

Present, and defend, opinions by making judgments about information, validity of ideas, or quality of work, based on a set of criteria.

#### Level 6 Creating:

Compile information together in a different way by combing elements in a new pattern or proposing alternative solutions.

## Key Concept



The cognitive domain involve the development of our mental skills and the acquisition of knowledge. The six categories are remembering, understanding, applying, analyzing, evaluating, and creating.

### **Revised Taxonomy of Action Verbs**



Definitions	I. Remembering	II. Understanding	III. Applying	IV. Analyzing	V. Evaluating	VI. Creating
/erbs	Choose Define Find How Label List Match Name Omit Recall Repare Sefece Sefece Sindw Henel What Where Select Show Spell Tell What Where Which Who	Classify Compare Contrast Demonstrate Explain Extend Illustrate Infer Interpret Outline Ressify Repnase Showast Illustrate Infer Interpret Outline Relate Rephrase Show Summarize Translate	Apply Build Choose Construct Develop Experiment with Identify Interview Make use of Model	Contrast Discover Dissect Distinguish Malyze Assume Falkerize Hassimce Grappeare	Agree Appraise Assess Award Choose Compare Conclude Criteria Criticize Decide BERRT BERRT BERRT BERRT BERRT ENNERTE ENNERTE ENNERTE ENNERTE FRENCE F	Adapt Build Change Choose Combine Compile Compose Construct Create Delete Delete Delete Delete Delete Construct Create Plance Formulate
ist additio		rbs for each leve		evel 4	• Vanteure • Opinion • Perceive • Prioritize • Prove • Rate Level • Rule on • Select • Support • Value	• Medify • Original • Originate • Plan • Predict • Propose • Solve • Suppose • Test • Theory • Maximize • Minimize

#### The Knowledge Dimension



The knowledge dimension represents a range from concrete (factual) to abstract (metacognition) dimensions that learners may be expected to acquire or construct, ranging from factual to abstract. The four dimensions are factual, conceptual, procedural, and metacognitive.

#### **Factual**

- knowledge of terminology
- knowledge of specific details and elements

#### Conceptual

- knowledge of classifications and categories
- knowledge of principles and generalizations
- knowledge of theories, models, and structures

#### **Procedural**

- knowledge of subject-specific skills and algorithms
- knowledge of subject-specific techniques and methods
- knowledge of criteria for determining when to use appropriate procedures

#### Metacognitive

- strategic knowledge
- •knowledge about cognitive tasks, including appropriate contextual and conditional knowledge
- self-knowledge

	The Cognitive Process Dimension					
The Knowledge Dimension	Remember	Understand	Apply	Analyze	Evaluate	Create
Factual Knowledge	List	Summarize	Classify	Order	Rank	Combine
Conceptual Knowledge	Describe	Interpret	Experiment	Explain	Assess	Plan
Procedural Knowledge	Tabulate	Predict	Calculate	Differentiate	Conclude	Compose
Meta- Cognitive Knowledge	Appropriate Use	Execute	Construct	Achieve	Action	Actualize

These knowledge dimensions are used in conjunction with the Taxonomy Framework. A statement of a learning objective contains a verb (an action) and an object (usually a noun.) The verb generally refers to actions associated with the intended cognitive process. The object generally describes the knowledge students are expected to acquire or construct.

#### **SMART Objectives**



Learning objectives describe the behavior the trainer expects to demonstrate as a result of the training, and to evaluate the success of the training session. Characteristics of learning objectives should be S.M.A.R.T. meaning:

- S Specific – says exactly what the learner will be able to do
- Measurable can be observed by the end of the training session
- Attainable for the participants within scheduled time and specified conditions
- Relevant to the needs of the participant and the organization R
- Т Time-framed - achievable by the end of the training session

## Key Concept



Learning objectives describe the behavior the trainer expects to demonstrate as a result of the training, and to evaluate the success of the training session. Characteristics of learning objectives should be S.M.A.R.T.

#### What are Objectives?



**Objectives** are basic tools that underlie all planning and strategic activities. They serve as the basis for creating policy and evaluating performance. To help avoid challenges when writing objectives, there are four components to help guide objective writing. Well written objectives include four components, and combined clearly describe who the learner is, what a learner will be able to do during and after the training course and how to measure the success of the training. The four components are:

**Audience** Who is the audience? (Learners/Participants/Students)

**Behavior** What is observable? (Resources, handouts, etc.) **Condition** What do the learners need to perform the task?

**Degree** Number of times, a specific score, amount of error allowed, or time

limit.

#### These four components help the trainer/designer stay on target!

#### Audience

Identify your audience! Keep in mind the diverse learning abilities of your audience.

#### **Behavior**

The action verbs define what the learners will do after they complete the training. Use the action verb based on Bloom's Taxonomy/Core Competency verbs.

#### Condition

Condition refers to what the learners will use to perform the behavior. This may include a handout, lecture content, a form, or type of tool.

#### Degree

The degree refers to the amount of times the learner is intended to do a particular strategy.

## Key Concept

Well written objectives include four components, and combined clearly describe who the learner is, what a learner will be able to do during and after the training course and how to measure the success of the training. The four components are Audience Behavior, Condition, and Degree.

#### What are Objectives?



Learning objectives are concise statements about what learners will be able to do after the training. Well-defined learning objectives provide learners with a clear purpose to focus their learning efforts, direct instructional strategies, and guide assessment strategies.

In general, objectives are more specific and easier to measure than goals. Objectives are basic tools that underlie all planning and strategic activities. They serve as the basis for creating effective, focused training courses and evaluating learners performance. The most important aspect of writing effective learning objectives is the ability to define observable behavior that can be measured.

#### **Learning Objectives Challenges**

Writing learning objectives may pose challenges for course/lesson designers. Training content may not always accomplish what they are intended to do. For example, learning objectives may contain too much information. Unfocused objectives may cause an overload of information causing learners to get lost or confused regarding the main point. Another challenge may include fun activities that do not relate to the training content topic. This may also confuse learners about the key points. Yet, another challenge, often missed in writing objectives, is there is no way to measure what was learned. In order to avoid challenges when writing objectives, focus the training experiences on what learners will be able to do when they complete the training.

#### **Cultural Diversity & Inclusion**

The objective template provides an easy-to-use guide to design objectives that align with action verbs, core competencies, and a set of observable skills with Core Knowledge Areas and levels. When writing objectives keep in mind the diverse needs of your audience, learning strategies and differentiate instruction for an inclusive environment.

#### Key Concept



In order to avoid challenges when writing objectives, focus the training experiences on what learners will be able to do when they complete the training.

### **Exercise 2.2 Writing Learning Objectives (Verbs) Template**



Use this template to practice writing learning objectives based on action verbs. Use the list of action verbs.

	Writing Learning Objectives Template			
Audience	Who is the audience?	The will be able to Learners/Participants/Students		
Behavior	What is observable? (Engagement Strategy)	What will the learner be doing?		
Condition (Performance)	What do the learners need to perform the task? (Resources, handouts, etc)	given What will the learner use? Tools/Resources  to Explain how the learner will use tools/resources		
<b>Degree</b> (Measure)	Provide a time limit and range (Number of times, a specific score, amount of error allowed, or time limit.	Within/by with  Time limit  Range		
The learners/p	participants/students wil	Il be able to:		

#### **Writing Objectives Template**



Use this template to write three (3) learning/competency-based objectives for your training topic/content.

Objective 1	
Objective 2	
Objective 3	



#### Part 3: Course Design and Competency-based Objectives

The ADDIE Model is one of the most commonly used instructional design. Learning/Competency-based objectives are typically written during the design stage of a training course.

#### ADDIE Model (Instructional Design)

The ADDIE model is the process traditionally used by instructional designers and training developers. The five phases—Analysis, Design, Development, Implementation, and Evaluation—represent a dynamic, flexible guideline for building effective training and performance support tools.

#### Phase 1: Analysis

In the analysis phase, the instructional problem is clarified, the instructional goals and objectives are established, and the learning environment and learner's existing knowledge and skills are identified.

#### Phase 2: Design

The design phase deals with learning/competency-based objectives, assessment instruments, exercises, content, subject matter analysis, lesson planning and media selection. The design phase should be systematic and specific.

#### **Phase 3: Development**

The development phase is where the developers create and assemble the content assets that were created in the design phase. Programmers work to develop and/or integrate technologies. The project is reviewed, and revised, according to any feedback given.

#### **Phase 4: Implementation**

During the implementation phase, a procedure for training the facilitators and the learners is developed. The facilitators' training should cover the course curriculum, learning outcomes, method of delivery, and testing procedures.

#### Phase 5: Evaluation

The evaluation phase consists of two parts: Formative and Summative. Formative evaluation is present in each stage of the ADDIE process. Summative evaluation consists of tests designed for domain specific criterion-related referenced items and providing opportunities for feedback from the users.

#### **Exercise 3.3 Writing Competency-based Objectives Template**



Use this template to practice writing competency-based objectives. Use the core knowledge areas and core competencies document.

NOTE: When writing Competency-based Objectives, use action verbs directly from the competencies written in the document.

Writing Competency-based Objectives Template				
Audience	Who is the audience?	The will be able to Learners/Participants/Students		
Behavior	What is observable? (Engagement Strategy)	What will the learner be doing?		
Condition (Performance)	What do the learners need to perform the task? (Resources, handouts, etc)	given  What will the learner use? Tools/Resources  to  Explain how the learner will use tools/resources		
<b>Degree</b> (Measure)	Provide a time limit and range (Number of times, a specific score, amount of error allowed, or time limit.	Within/by with  Time limit  Range		

#### **Writing Objectives Template**



Use this template to write three (3) learning/competency-based objectives for your training topic/content.

Objective 1	
Objective 2	
Objective 3	

#### **Exercise 3.4 Course Design/Lesson Plan Template**

Use the course design/lesson plan to add the CKA/competencies, objectives for your training topic.

Trainer:
Time:
Course Title:
Core Knowledge
Area:
Core Competency:
Objective/s
Course Description (What is the training course about? List three main ideas for your training course)
Part 1:
Part 2:
Part 3:
Exercises/Activities (What type of activities will you use to engage learners?)

#### References



- Anderson, L.W., Krathwohl, D.R., & Airasian, P.W., Cruikshank, K.A., Mayer, R.E., Pintrich, P.R., Raths, J., & Wittrock, M.C. (2001). *A taxonomy for learning, teaching, and assessing: A revision of Bloom's Taxonomy of Educational Objectives*. Longman, New York: Pearson.
- Instructional Design. (2013). Retrieved from http://www.instructionaldesign.org/models/addie.html
- Krathwohl, D.R., Bloom, B.S. and Masia, B. B. (1964). Taxonomy of educational objectives, Book II. Affective domain. New York, NY. David McKay Company, Inc.
- Rainwater, T. S. M. (2016). Teaching and learning in competency-based education courses and programs: Faculty and student perspectives. *The Journal of Competency-based Education*, 1(1), 42–47.
- Simpson E.J. (1972). The Classification of Educational Objectives in the Psychomotor Domain. Washington, DC: Gryphon House.

#### **Glossary of Terms**



#### ADDIE Model

The ADDIE model is the process traditionally used by instructional designers and training developers. The five phases—Analysis, Design, Development, Implementation, and Evaluation—represent a dynamic, flexible guideline for building effective training and performance support tools.

#### Competency

Competencies often serve as the basis for skill standards that specify the level of knowledge, skills, and abilities required for success in the workplace as well as potential measurement criteria for assessing competency attainment.

#### **Domains of Learning**

There are three domains of learning educators use when constructing lessons. These domains are *cognitive* (thinking), affective (emotion/feeling), and psychomotor (physical/kinesthetic). Within these domains are hierarchies composed of action verbs that correspond to different levels/depths of thinking ranging from the simplest to more complex levels.

#### **Knowledge Dimension**

The knowledge dimension represents a range from concrete (factual) to abstract (metacognition) dimensions that learners may be expected to acquire or construct, ranging from factual to abstract. The four dimensions are factual, conceptual, procedural, and metacognitive.

#### **Objectives**

Objectives are basic tools that underlie all planning and strategic activities. They serve as the basis for creating policy and evaluating performance.

#### **Appendixes**



- •Revised Taxonomy of Verbs
- •Writing Objectives Template
- •Course Design/Lesson Plan Template

### **Revised Taxonomy of Action Verbs**



Definitions	I. Remembering	II. Understanding	III. Applying	IV. Analyzing	V. Evaluating	VI. Creating
Verbs	Choose Define Find How Label List Match Name Omit Recall Repare Sefect Sindw How What Which What What What When When Where Which Who Why	Classify Compare Contrast Demonstrate Explain Extend Illustrate Infer Interpret Outline Ressify Rephase Showast Illustrate Infer Interpret Outline Relate Rephrase Show Summarize Translate	Apply Build Choose Construct Develop Experiment with Identify Interview Make use of Model Choose Construct Make use of Model Choose Model Choose Model Choose Model Choose Model Choose Model Choose Model Corganize Plan Select Solve Utilize	Analyze Assume Categorize Classify Compare Conclusion Contrast Discover Dissect Distinguish ANALYZE ASSUMME ASSUMME FAMILIE FAMILIE FAMILIE FAMILIE FAMILIE FINESTION FINESTION Inference Inspect List Motive Relationships Simplify Survey Take part in Test for Theme	Agree Appraise Assess Award Choose Compare Conclude Criteria Criticize Decide BERRET	Adapt Build Change Choose Combine Compose Compile Compose Construct Create Delete Dele
ist additio		rbs for each leve		evel 4	Prioritize Prove Rate Level Rule on Select Support Value	Original Originate Plan Predict Propose Solution Solve Suppose Test Theory Maximize Minimize

#### **Writing Competency-based Objectives Template**



Use this template to practice writing competency-based objectives. Use the taxonomy of verbs/core knowledge areas and core competencies document.

NOTE: When writing Competency-based Objectives, use action verbs directly from the competencies written in the document.

Writing Competency-based Objectives Template				
Audience	Who is the audience?	The will be able to Learners/Participants/Students		
Behavior	What is observable? (Engagement Strategy)	What will the learner be doing?		
Condition (Performance)	What do the learners need to perform the task? (Resources, handouts, etc)	given  What will the learner use? Tools/Resources  to  Explain how the learner will use tools/resources		
<b>Degree</b> (Measure)	Provide a time limit and range (Number of times, a specific score, amount of error allowed, or time limit.	Within/by with  Time limit  Range		

#### **Writing Objectives Template**



Use this template to write three (3) learning/competency-based objectives for your training topic/content.

Objective 1	
	ļ
Objective 2	
Objective 3	

#### **Course Design/Lesson Plan Template**

Trainer:
Time:
Course Title:
Core Knowledge
Area:
Core
Competency:
Objective/s
Objective/s
Course Description (What is the training course about? List three main ideas for your training course)
Part 1:
Part 2:
rd1(2.
Part 3:
Exercises/Activities (What type of activities will you use to engage learners?)
excluses Activities (What type of activities will you use to engage learners:)

Accredited by International Association for Continuing Education and Training (IACET)

## Thank you for choosing Child Care Training Consultants, LLC., for your Training Needs!

#### **Learning Assessment**

Read the material provided, take the 5-10 quiz questions and

complete the training evaluation at the end of the course.

Participants must receive 100% on individual courses to obtain a certificate of completion.

**Questions?**We are happy to help.

**Support Services:** 

Please contact us 24/7 at

childcaretrainingconsultants1@gmail.com

Business # 702.837.2434